

Market Research & Product Marketing

"Marketing Overview"

These materials can be reproduced only with official approval from Rocket Builders. Entire contents © 2012 by Rocket Builders Canada Limited. All rights reserved.

Dave Thomas 604-603-8630 dthomas@rocketbuilders.com www.rocketbuilders.com


Ready to Rocket and Emerging Rockets Past NVBC award winners http://www.readytorocket.com/

Canadian Financing Forum – Venture Capital Event February 2014 www.financingforum.com



Sailing school at Jericho Beach www.macsailing.com dave@macsailing.com

Shenzhen Sun Sailing, Shenzhen China http://www.sunsailing.net/page/Default.asp?pageID=16





Marketing Research
Technology Adoption Models
Understanding Consumers
'Whole' Solution Offerings
Product Positioning
Pricing

Answer Questions: 1, 5, 6, 7, 8, 9

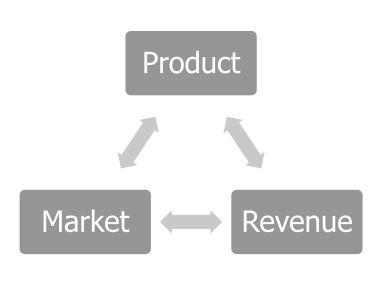
These materials can be reproduced only with official approval from Rocket Builders. Entire contents © 2012 by Rocket Builders Canada Limited. All rights reserved.


Learning Objectives for Today

- Taking the time for **market research** increases your chances for success.
- Understand the concepts of **technology adoption cycles** and **whole product** and how it impacts market entry.
- Understand how product positioning influences all messages in marketing materials.
- Understand how **pricing** is determined and what models can be employed.
- Understand how to measure marketing effectiveness analytics

Successful Growth Companies

- 1. Minimum Viable **Produc**t evolves to become......
- 2. ... the product demanded by the market including a viable **revenue** model
- 3. Addressable **market** with an 'engine of growth' or a clearly defined niche market





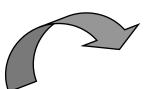
Market Research

These materials can be reproduced only with official approval from Rocket Builders. Entire contents © 2012 by Rocket Builders Canada Limited. All rights reserved.

Begin With The End In Mind

Start here...

Key Market Research Questions




Up to

3 X

Market
Research
Report
(Outline)

What will the answers to these questions tell you?



Market
Research
Plan &
Budget



What resources & time are required to answer these questions?

Value Proposition

"Whenever you get confused... go to the store... the customer has all the answers... and all the money."



—Sam Walton Founder Wal-Mart

Value of Your Offering Value Offered by Competitors

Markets, Pains & Requirements

- Markets
 - Size
 - Trends
 - Segments
- Pains
 - Customer Pain
 - Value Chain Pain
- Requirements
 - Customer Requirements
 - Channel Requirements

Market Segmentation

- Revolutionary Products
 - Segment originates with technology or product
 - Vendors can't predict next innovation or its consequences
- **■** Evolutionary Products:
 - Segment is pre-defined; challenge is to refine definition/redefine
 - Mainstream market customers insist vendors fit solution to **their** problem

Why Segment?

- **Focuses** scarce marketing & development resources on target customer group
- Narrows whole product definition
- Limits real competitors
- Leverages past success into other segments
- **Allows** the benefits of market leadership to develop more quickly

Why? - Marc Andreessen

What's most dangerous, a bad team, a weak product or a poor market?

■The # 1 company killer is lack of market

Getting to product/market fit really matters

Why? - Steve Blank



Blank - Hypotheses versus Reality

Large companies execute in a market
Start-ups 'search' for a business model
Build, Measure, Learn



■ Ship it and see what happens

or

- Make a prediction, ship, measure the results, repeat and then see what happens again
- Prove that your product fits the market Reality

Top Down Versus Bottom-up

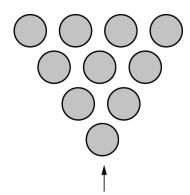
- Revenue is NOT a function of market share, size, and penetration rates
- \blacksquare (\$ 1B market x 2% penetration = \$20 M)

■ Revenue **IS** a function of the leads you attract, conversion rates, price and individual customers

 $L \times \% \times P = R$

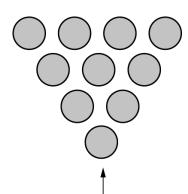
Top Down is Valuable

- **Total addressable market** (**TAM**) is a term that is typically used to reference the revenue opportunity available for a product or service.
 - Theoretical Market
 - Potential Market
 - Available Market
 - Addressable Market
 - Target Market
 - Market Demand



Bottom-up — The Market

- **Target markets** are groups of individuals separated by distinguishable and noticeable aspects.
 - Available Budgets
 - Market Reach
 - Attach Rate
 - Conversion Rate
 - Win Rate



Basic Forecasting Approaches

Top Down:

- Develops a forecast of economic conditions and industry trends.
- Determines the market potential for a product.
- Determines the sales potential for the product.
- Measures the share of this market the firm is currently getting or plans to capture.
- Forecasts the firm's sales of the product.

Bottom Up:

- Generates estimates of future demand from customers or the company's salespeople.
- Combines the estimates to get a total forecast.
- Adjusts the forecast based on managerial insights into the industry, competition, and general economic trends.

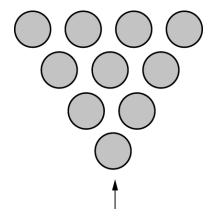
Internet - Addressable Market

Try starting with your current audience. That is, the sum total of all the subscribers, website visitors, friends, associates, readers, followers and contacts. These are all people immediately within your reach.

- Website Visitors
- Blog Readers
- Twitter Followers
- User Group participants
- Facebook Followers
- Through Advertising

Headpin Segment

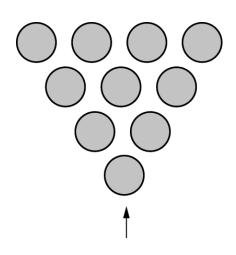
- Highly accessible & high demand
- Success/leadership in this target segment provides as a basis for further market expansion into related marketplaces.



Bowling Alley Model

"Target a single niche market segment with a 'must-have' value proposition"

(In Bowling Alley)



- Identify a segment you can dominate
- Win market share leadership in that segment
- Leverage leadership to win over adjacent segments

New Ventures BC – Evaluation

- 1. Are you sure that the market opportunity is attractive and worthwhile?
- 2. Do you know how and why will you win in the marketplace?

or

Is it unclear about the product, competition and why customers can't live without it?

Understanding the Market

Internal Focus

External Focus

Product & Feature



Customer Value

Lots of Features



Differentiation

Reactive R&D



Headpin Segment

Unpredictable Results



Reliable Customers

SECONDARY RESEARCH	PRIMARY RESEARCH
Internet, books, articles	Face to face, surveys
Free or easily purchased e.g. StatsCan/Census	Cost investment (time or money)
Fast	Less fast
Broad strokes	Targeted
Available to all	For your eyes only

PRIMARY RESEARCH	
QUALITATIVE	QUANTITATIVE
A few people	Lots of people
In-person or telephone interview	Surveys
In-depth	Stats
Directional	Decisions
Answers the Why	Answers the other Ws

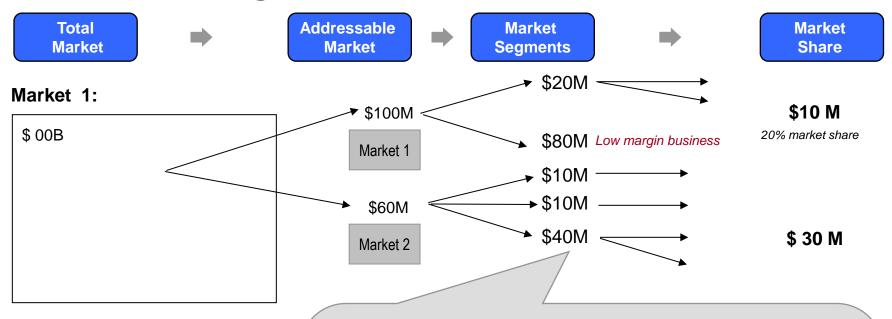
Do	Don't
Listen to customers	Sell
Understand the whys	Just ask your friends
Keep it short	Shy away from the hard questions
Negatives and positives	Ask questions with 1 word answers
Stay neutral	Get emotional

Key Market Research Questions

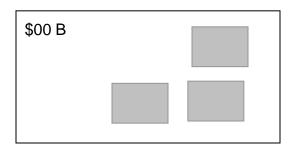
- What is your target market?
- How big is it?
- Who buys your product?
- Why do they need it?
- Who pays for it?
- Who uses it?
- How does the customer fix the business problem you are addressing today?
- How much are they willing to pay?
- Why would they buy from you?
- What business problems are more important to them than this one?

"BusinessWeek October 20, 2004. "Taking the Trouble to Research Your Market." http://www.businessweek.com/smallbiz/content/oct2004/sb20041020_9945.htm

Market segmentation



Market N:



Here is where an organization develops a unique, competitive view of the market and identifies specific opportunities to pursue which will provide significant, sustainable growth! Within overall markets, identifying markets that an organization can realistically address is a critical challenge.

From here, market opportunities can be broken down further to uncover the segments that offer the best growth and margin. This will lead an organization to revenue opportunities which are grounded in market realities and therefore more attainable over the short to long term.



'The Chasm' - How it develops and What to do About it

Technology Adoption Cycle

Provides an understanding of customer requirements e.g. Why buy? What's in it for me/us?

Establishes focus for and timing of marketing strategy. How and when to execute marketing activities.

In-Stat: Early Adopters (consumer)

In-Stat's research (2010) identifies that early adopters are much more likely to:

- Subscribe to premium pay-TV channels
 - Two-thirds get at least one premium channel
 - Over 50% receive HBO
- Subscribe to a DVR service
- View VoD content
- View fee-based on-demand movies
- Purchase pay-per-view content
- Subscribe to fee-based sports content (e.g. NFL Sunday Ticket)
- Spend more than 5 hrs per day viewing video content

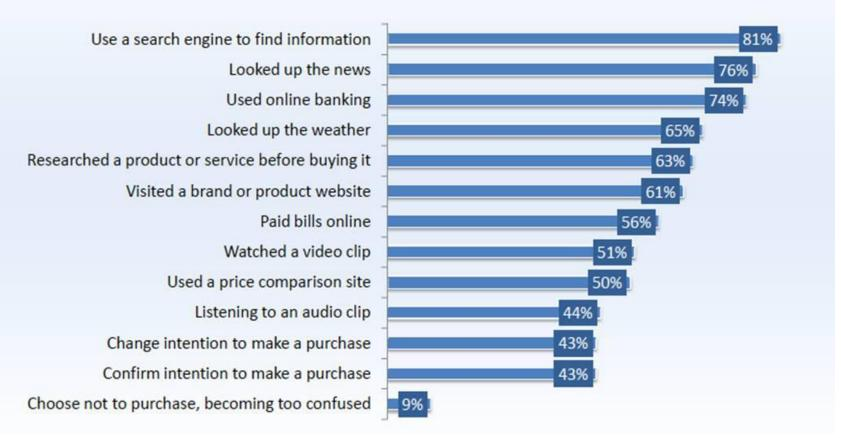
In-Stat: Early Adopters (consumer)

Recent research (2009) by In-Stat found the following:

- By 2013, nearly half of total US households will have an adult that considers themselves to be a leading-edge or early adopter of technology.
- In-Stat recently developed new end-user segmentation that identifies "Power", "Social", and "Passive" Internet Users. Segmentation is based on the number of different Internet activities and the frequency that they are performed.
- Over the next five years, Internet power-user households will double in number, and nearly two-thirds of US broadband households will be power or social users.

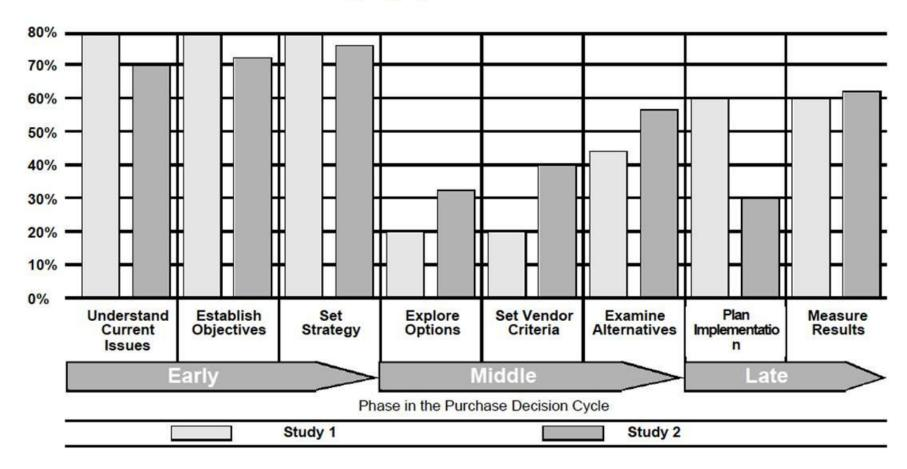
Buyer Internet Behaviour

We know 81% of the worldwide internet population begins with search.



Buyer's Process

Executive involvement in the buying cycle



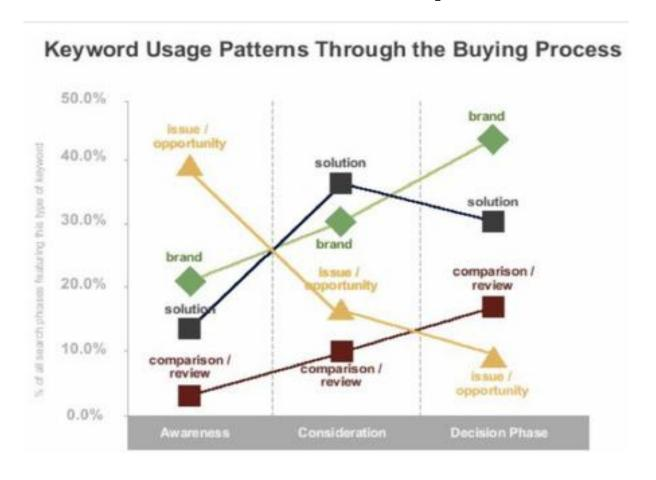
Source: www.sellxl.com

Content Copyright 2013, Rocket Builders

Determining Buyer's Process

- What are the stages a buyer goes through as they decide whether to engage with your company?
- Pretend you're the buyer.
 - When do you recognize that you need help with a particular problem? [This is the first step in the buyer's process.]
 - What will you do to find potential solutions? List all of the steps you'll take as you research solutions, find potential vendors/providers, start discussions, narrow your choices, etc., all the way until you negotiate/execute a contract and become a customer.

Role of Search in Buyer's Process



How many people are involved?

■2007 "Business Technology Buyers Survey"

Size of Buying Organization	Participants in Buying Process
100 to 500 employees	6.8
501 to 1000 employees	13.5
Over 1000 employees	21.0

Participants in Buying Process

Users

are members of the organizations who will use the product or services. In many cases, users initiate the buying proposal and help define the product specifications.

Influencers

often help define specifications and also provide information for evaluating alternatives. Technical personnel are particularly important influencers.

Buyers


have formal authority to select the supplier and arrange terms of purchase. Buyers may help shape product specifications, but their major role is in selecting vendors and negotiating.

Deciders

have formal or informal power to select or approve the final suppliers. In routine buying, the buyers are often the deciders, or at least the approvers.

Gatekeepers

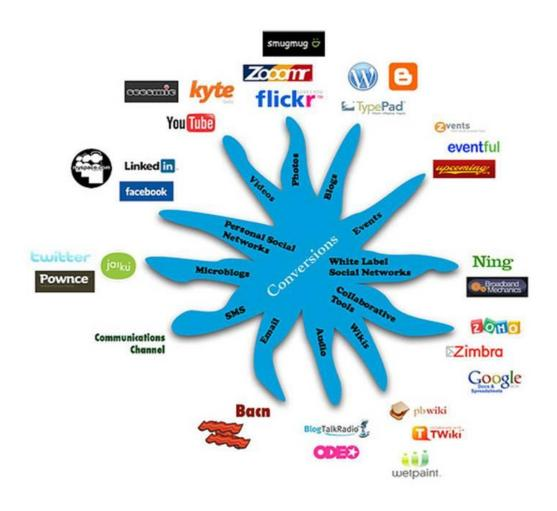
control the flow of information to others. For example, purchasing agents, often have authority to prevent salespersons from seeing users or deciders.



Social Media

These materials can be reproduced only with official approval from Rocket Builders. Entire contents © 2012 by Rocket Builders Canada Limited. All rights reserved.

Social Media Platform Tools



B2B Social Media Marketing

- **93%** of all B2B marketers are engaged in some form of social media marketing
 - with most putting their focus on the most popular channels
 - **■**LinkedIn
 - ■Facebook
 - ■Twitter.

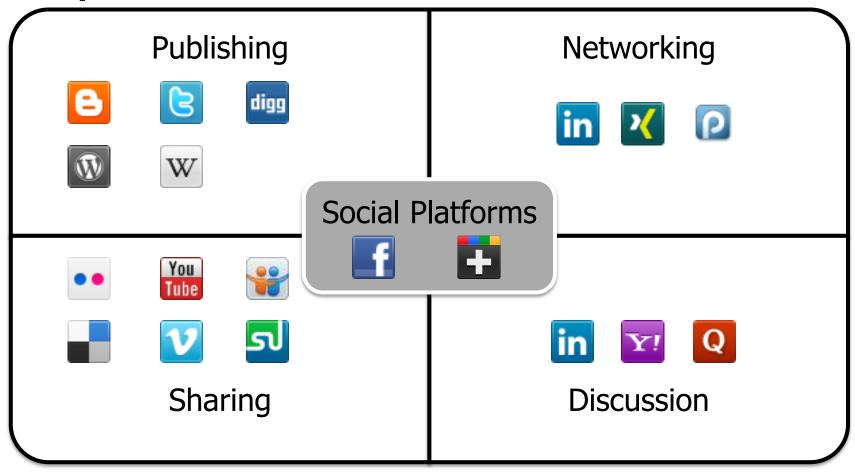
Source: BtoB Magazine

Social Media Stats

- Facebook
 - 750 million users, up from 500 last year
 - 30 billion pieces of content shared per month
- LinkedIn
 - over 120 million user accounts,
- Twitter
 - over 100 million active users
 - one billion Tweets published every day
- Blogs
 - over 156 million public blogs in existence
- Videos
 - 2 Billion videos viewed per day on YouTube



Top Tools in the B2B Toolkit




Social Media for Competitive Intelligence

- 1. More than brand and customer service
- 2. Real Time Information tweets
- 3. Follow corporate accounts of competitors
- 4. Follow executives of competitors
- 5. Track product launches and news
- 6. Do trend analysis with key words & competitors
- 7. Policy what can be tweeted, when and by whom

Internet Tools – Use more than One

- Alexa
- 2. Google Analytics
- Google DoubleClick Ad Planner
- 4. Google Insights for Search
- Microsoft adCenter Labs
- Google AdWords Keyword tool
- 7. Kissmetrics
- 8. Hubspot
- 9. Hootsuite



Whole Product

These materials can be reproduced only with official approval from Rocket Builders. Entire contents © 2012 by Rocket Builders Canada Limited. All rights reserved.

Whole Product Definition

Physical Product

+

All Associated Factors

(services, partners, warranties, guarantees, image, training, etc.)

"The Whole Product"

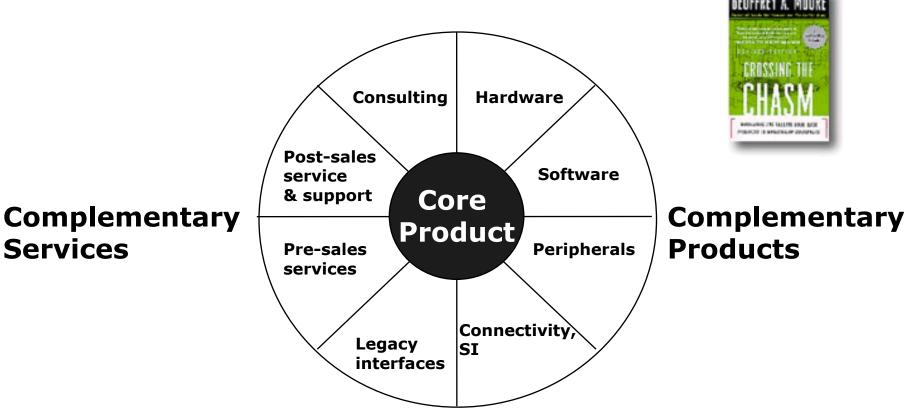
Both tangible & intangible elements required by target customer to solve his/her whole problem.

The Whole Product Concept

- Determines which pieces company intends to provide
- Remaining areas must be filled in by partners
- Provides focus on customer requirements
- Time to Market Acceptance: Accelerates mainstream market acceptance
- Competitive Barriers: establishes differentiators in a commodity/standards world.

Services

The Whole Product



All other products, services and relationships needed by the target customer to fulfill their compelling reason to buy

Source: Crossing the Chasm, Geoffrey Moore

Coffee Example




Whole Product Questions

- What complementary services must be acquired with your product?
- What additional hardware or software must be purchased to deploy your product?
- Will customers achieve ROI without complementary products or services? How will these 'total cost of ownership' issues affect:
 - Your sales process?
 - Customer satisfaction?

How Do you Market the Whole Product?

- Evidence of whole product solution
 - Launch activities
 - Partnerships, alliances
 - Sales people (solution sell capability
- Manage the evidence of whole product solution
 - Contact points with customer? What are their issues
- Build reference base
 - Develop infrastructure marketing programs



Positioning

These materials can be reproduced only with official approval from Rocket Builders. Entire contents © 2012 by Rocket Builders Canada Limited. All rights reserved.

Definition

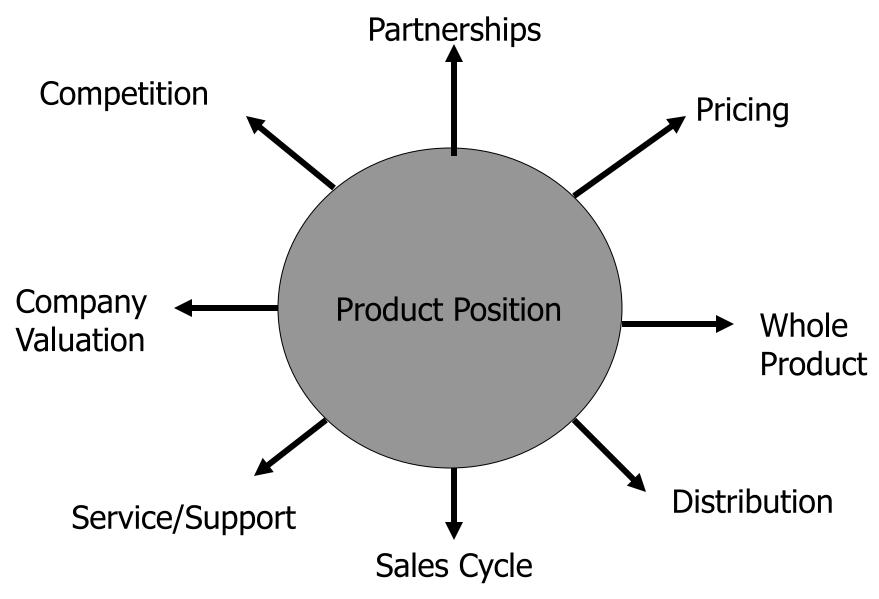
- Why will they buy from us vs. our competition?
- **Positioning** = Managing the product and its presentation to fit a predetermined place in the mind of the customer
- Positioning = Market + Competitive Segmentation Differentiation

More Definitions.....

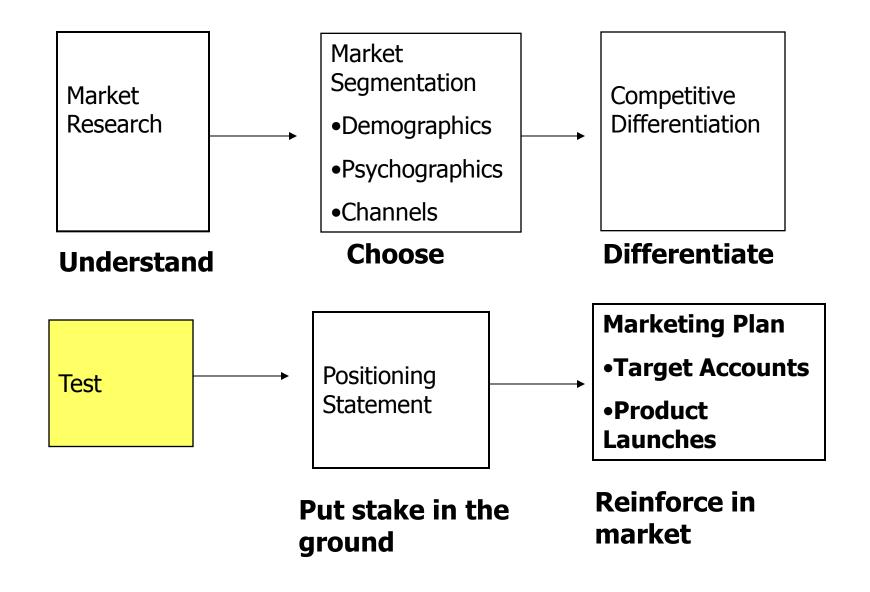
■ Perceived status within market segment. (Exists in people's heads)

■ **Build relationships** to secure & communicate competitive advantage. (Something marketing folks do)

Positioning Impact



Positioning Process



Product Positioning – How You Describe Your Product To Potential Customers

- 1. Customer: Who do we / could we sell to?
- **2. Need**: What problem is our customer trying to solve, or opportunity to address?
- 3. Products: What do we / could we sell to meet our customer's need?
- 4. Differentiation: Who else can address our customers' needs. How are we different?
- 5. Whole Product: What else is needed to get a solution to the problem?
- 6. Positioning Statement Development.

The Positioning Statement

- Positioning Criteria:
 - Who is the target customer? Is this the decision maker?
 - What is the compelling reason to buy?
 - What is the product category?
 - What is the key benefit of that product category?
 - Who is the main competitor?
 - What is the key differentiation of this product?

- Positioning Statement:
 - For (target customer)
 - Who (compelling reason to buy)
 - Our product is a (product category)
 - That (key benefit)
 - Unlike (main competitor)
 - Our product (key differentiation)

Positioning Example: Apple iPod

For mobile, high-income individuals

who need a way to listen to their entire music collection in different settings

the Apple iPod is a small, portable digital music player

that offers elegance of design, the ability to store an entire music collection, and easy purchasing of new digital music.

Unlike flash mp3 players (Creative, Rio, etc),

the product stores an entire music library and is integrated into a service to purchase new digital music (iTunes)

EXAMPLE FROM 1985 - Starbucks

- **For**: Sophisticated coffee drinkers
- Who: value excellent coffee and an amazing customer experience
- The: Starbucks experience is a unique retail chain
- **That:** adds to the quality of coffeedrinkers' lives.
- Unlike: Drip coffee served in a plastic cup
- At Starbucks: we're making coffee a new way and providing a unique environment for drinking it





Competitive Examples

■ Apple Macintosh versus Windows/PC



Content Copyright 2010, Re

Product Positioning Exercise (12-18 months out)

FOR [target customer segment]

Who wants/needs [solution to problem]

The [product name] is a [product category]

That provides [compelling reason to buy from vendor]

Unlike [main competitor]

The [product name [key differentiator]

Elements of a "Great" Positioning


- Company
 - Fit with company strategy
 - Fit with company capabilities
 - Fit with corporate culture
 - Fit with product strategy
 - Fit with physical product
 - Fit with brand

- Customer
 - Credible
 - Relevant
 - Unique
 - Durable
 - Emotionally appealing
- Context
 - Fit with trends
 - Unique vs. Competition

Acid Test for Product Positioning (ask yourself the following)

Can competitor's product name be substituted?

■ Is there a relationship between compelling reason to buy and key differentiator?



Pricing

These materials can be reproduced only with official approval from Rocket Builders. Entire contents © 2012 by Rocket Builders Canada Limited. All rights reserved.

Common Pricing Issues

- What are some common price objections you hear? Is your price too high or too low?
- ■How does you pricing model compare with the industry? With your competition?
- Do you offer promotional pricing? How effective is it?
- ■What licensing alternatives do you offer?
- ■What discounts do you provide to resellers?

Price Constraints

- Price Ceiling
- Channel
- **■** Competitive Pressures
- Customer Buying Restrictions
- Value Proposition
- Reputation of Seller
- Total Cost of Ownership

Pricing Factors

Internal Factors

- Objectives of the Firm
- Marketing Mix strategy
- Costs

External Factors

- Nature of the market
- Demand
- Competition
- Channel pressures




Pricing Decisions

Pricing Strategies

- Cost-plus pricing set the price at the production cost plus a certain profit margin.
- **Target return pricing** set the price to achieve a target return-on-investment.
- Value-based pricing base the price on the effective value to the customer relative to alternative products.
- Psychological pricing base the price on factors such as signals of product quality, popular price points, and what the consumer perceives to be fair.

Pricing Methodology

- Determine Market Size and Segments
- Define Whole Product and Product Positioning.
- Determine Cost of Goods and Cost of Sales.
- Estimate the Demand Curve
- Choose Pricing Model
- Set Pricing Objectives
- Choose Pricing Strategy
- Select Pricing



Metrics & Analytics

These materials can be reproduced only with official approval from Rocket Builders. Entire contents © 2012 by Rocket Builders Canada Limited. All rights reserved.

Customer Validation Metrics

- 1. Average order size
- 2. Customer lifetime value
- 3. Average time to first order
- 4. Rate of sales pipeline growth
- 5. Improvement in close rate
- 6. Revenue per salesperson or employee

Vanity Metrics

- 1. Web traffic
- 2. Unique visitors
- 3. Return rate
- 4. Subscribers/users
- 5. Conversion Rate
- 6. Churn

Example

www.phildub.com

What does he want?

Does the web traffic help him?

How to get metrics?

Get started right away

■ For Inbound Marketing you have several choices (that you can mix and match)



<u>Hootsuite</u>





<u>Hubspot</u>


HubSpot


- For engagement Design your product so that you can collect the metrics you need (even if you need to embed a small cloud app)
- For CAC and LTV Design you management system to collect this data

Resources – Reading Material









- First customer to first market
- Users and revenue
- Targeted marketing

Dave Thomas 604-603-8630 dthomas@rocketbuilders.com www.rocketbuilders.com

Ready to Rocket 25 and Emerging Rockets Past NVBC award winners http://www.readytorocket.com/

Canadian Financing Forum – Venture Capital Event February 2014 www.financingforum.com